



Specifications

Electrical Ratings	3A @ 120VAC, 28VDC 1A @ 250VAC See Contract Options
Electrical Life	50,000 cycles typical
Contact Resistance	<20m Ω initial @ 2-4VDC, 100mA

Dielectric Strength	1500Vrms min
Insulation Resistance	>100MΩ min
Operating Temperature	-40°C to 85°C
Storage Temperature	-40°C to 85°C

Materials

Actuator	Thermoplastic Polyester		
Housing	Diallyl Phthalate (DAP)		
Cover	Stainless Steel		
Bushing	Brass, Nickel Plated		
Contacts	Cooper Alloy, Silver Plated		
Terminals	Brass, Silver Plated		

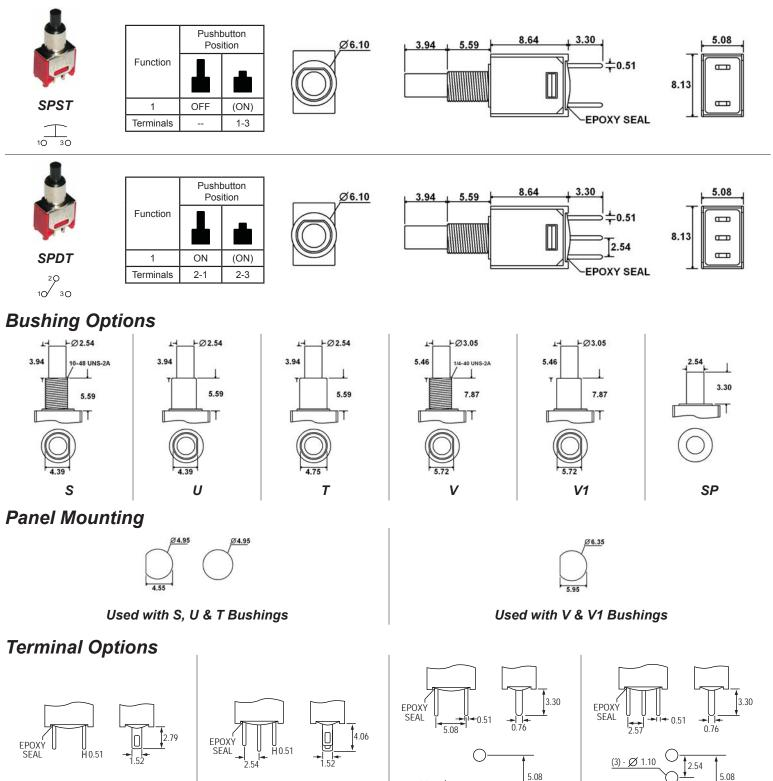
Ordering Information

1. Series	BNP	1	1	S	С	Q	E
BNP							
2. Number of 1 = Single I							
	iction ON) For SPST ()N) For SPDT O						
S / U = 5.59 T = 5.59mn V / V1 = 7.8	nel Mount Frar 9mm, 10-48UN n, Non-threade 37mm, 1⁄4-40NS 1m, Actuator or	IS / Non-threa ed, round S / Non-thread					
V = Vertica	Lug ntal mount, rigł I mount, right a n with support	ingle PC pin;	VS = Snap in				
6. Contacts Q = Silver p R = Gold p G = Gold o		ed					
7. Epoxy Sea E = Epoxy							
8. Cap / Fram	ie			Actuator C	ap / Frame Co	olors	
C84 C85 See C87 Only used with V & V1 bushings F86 = Snap in panel mount with frame		See cap op	otions for color	r availability			



Sub-Miniature Pushbutton

Switch Function



(2) - Ø 1.10

C - SPST

fax - 763.535.2194

page 2

age z

Dimensions shown in mm. Dimensions are shown for reference purposes only.

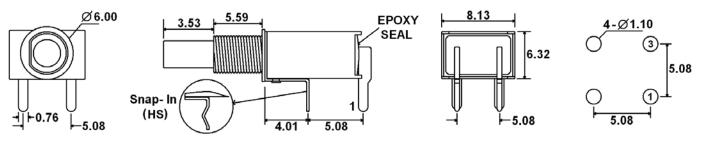
B - SPDT

www.citrelay.com phone - 763.535.2339

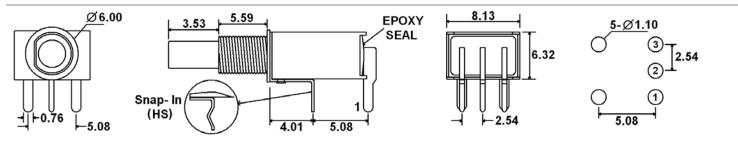
C - SPDT



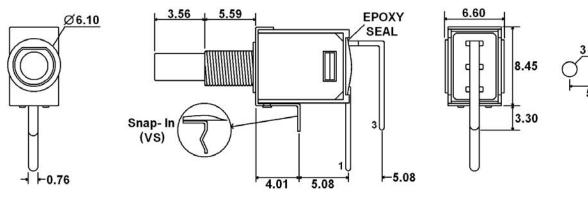
Terminal Options

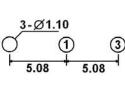


H (HS - Snap In) = Horizontal mount, right angle PC pins, single pole, single throw

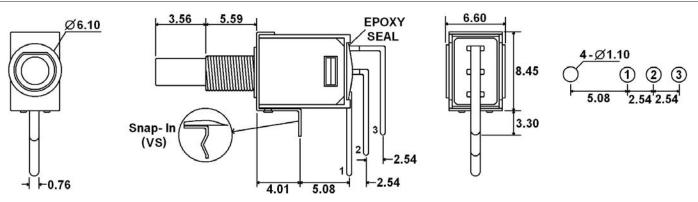


H (HS - Snap In) = Horizontal mount, right angle PC pins, single pole, double throw





V (VS - Snap In) = Vertical mount, right angle PC pins, single pole, single throw

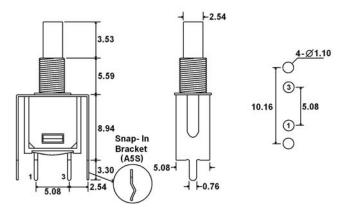


V (VS - Snap In) = Vertical mount, right angle PC pins, single pole, double throw

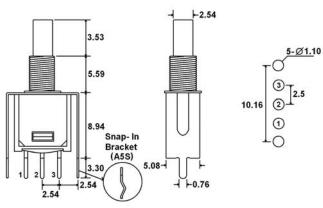
www.citrelay.com phone - 763.535.2339 fax - 763.535.2194



Terminal Options



A5 (A5S - Snap in bracket) = PC pins with support bracket, single pole single throw



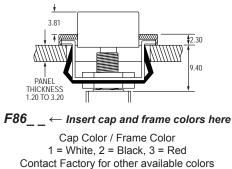
A5 (A5S - Snap in bracket) = PC pins with support bracket, single pole double throw

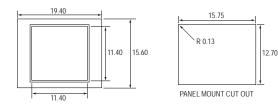
Contact Options

Designator	Contact Material	Terminal Material	Electrical Ratings	
Q	Silver Plating	Silver Plating	3A @ 120VAC, 28VDC; 1A @ 250VAC	
R	Gold over Nickel Plating	Gold over Nickel Plating	0.4VA max @ 20VAC or VDC max	
G	Gold over Silver Plating	, and the second s	0.4VA max @ 20VAC or VDC max or 3A @ 120VAC, 28VDC; 1A @ 250VAC	

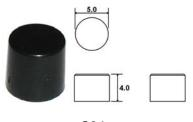


Frame Options



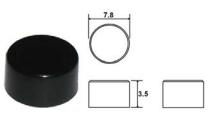


Cap Options



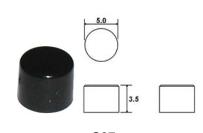
C84_

1 = White, 2 = Black, 3 = Red Contact Factory for other available colors



C85_

1 = White, 2 = Black, 3 = Red Contact Factory for other available colors



C87_ 1 = White, 2 = Black, 3 = Red Contact Factory for other available colors *Only for use with V & V1 Bushings*

Hardware

Two hex nuts, one lock washer & one locking ring supplied standard with threaded bushings

